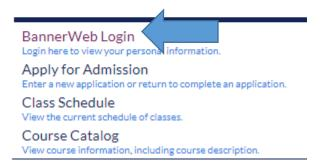
Checking your registration status

Checking your registration status allows you to see when you can begin registering for a term, and also shows if anything will prevent your registration.



BannerWeb Homepage



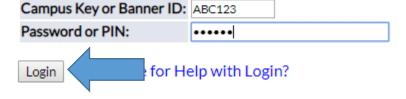
Go to banner.jefferson.edu. Click on the link for BannerWeb Login.

BannerWeb User Login

Please enter your Campus Key and Password or your Banner ID and PIN. When finished, select Login.

Please Note: If using Banner ID it is Case Sensitive

To protect your privacy, please Exit and close your browser when you are finished.



Enter your campus key and Password/PIN, then click on Login.



ACCESSIBILITY SITEMAP HELP EXIT

Main Menu

Welcome, to the Banner Web System! Last web access on Sep 12, 2019 at 02:11 pm

Personal Information
Update addresse contact information or marital status; review name or social security number change information; Change your PIN; Customize your directory profile.

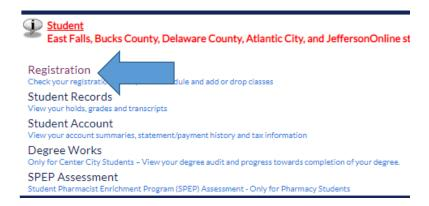
Student
Register for classer for classer

Click on the Student link.



RETURN TO MENU SITE MAP HELP EXIT

Student



Click on the Registration link.



RETURN TO MENU SITE MAP HELP EXIT

Registration

Select Term
Add or Drop Classes
Look Up Classes
Change Class Options
Student Detail Schedule
Registration Status
Active Registration
Concise Student Schedule
Class Drop Request after Drop/Add Period
Required Materials for Term

Click on the link for Registration Status.



RETURN TO MENU SITE MAP HELP EXIT

Registration Term



Select the term for which you are checking your registration status and click on Submit.

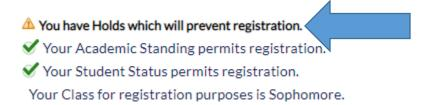
Registration Status

You may register during the following times

From	Begin Time	То	End Time
Nov 11, 2019	09:00 am	Nov 15, 2019	11:59 pm
Nov 18, 2019	09:00 am	Jan 25, 2020	11:59 pm

You will see when you are allowed to register in BannerWeb for the term.

A gap between dates indicates you are not allowed to register during that time. In this example, the student is initially able to begin registering at 9:00 am on November 11, 2019. They are then shut out of registration between 12:00 am on November 16, 2019 and 8:59 am on November 18, 2019. They can resume registering beginning at 9:00 am on November 18, 2019.

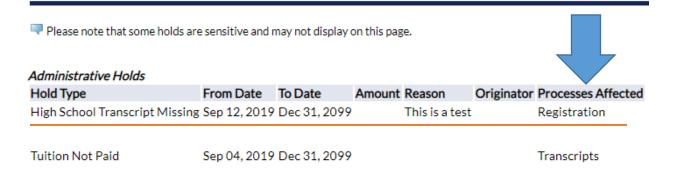


You will see if anything, including a hold, will prevent your registration.



At the bottom of the screen, you will see a link for View Holds. Click on this link if your registration status indicates you have a hold that will prevent registration.

View Holds



You should see information on what hold is preventing registration.